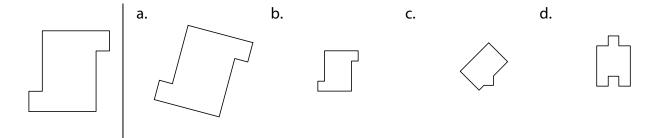
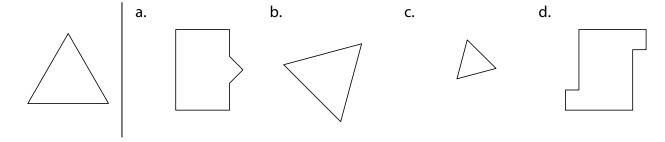
Name:	 Date:	
Teacher:	 Class:	

## Congruent figures

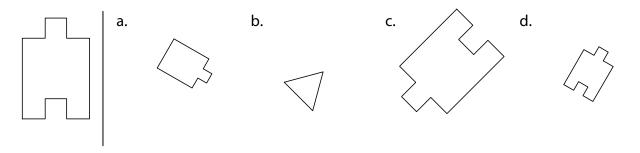
1) Select the shape that is CONGRUENT to the shape on the left:



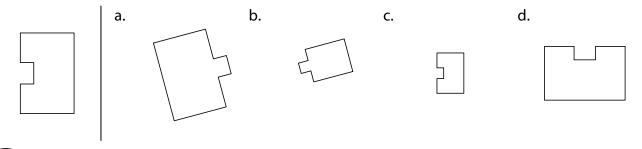
2) Select the shape that is CONGRUENT to the shape on the left:



3) Select the shape that is CONGRUENT to the shape on the left:



4) Select the shape that is CONGRUENT to the shape on the left:



## 3 www.math4children.com



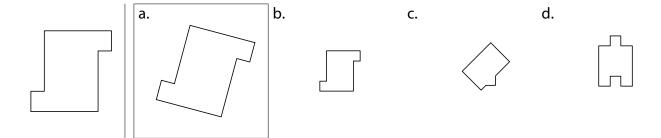
Contact: mphowehnzembayie@gmail.com

Name:	Date:	
Teacher:	 Class:	

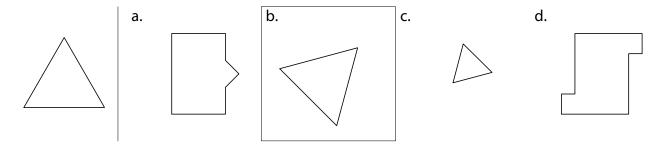
## Congruent figures

**Answers** 

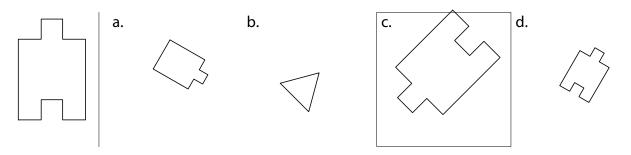
1) Select the shape that is CONGRUENT to the shape on the left:



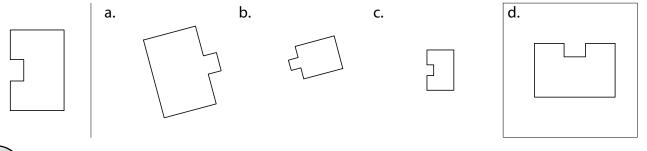
2) Select the shape that is CONGRUENT to the shape on the left:



3) Select the shape that is CONGRUENT to the shape on the left:



4) Select the shape that is CONGRUENT to the shape on the left:



## 3 www.math4children.com



Contact: mphowehnzembayie@gmail.com